Winger Electronics WEGGN08-DM 10mm diffuse 4-Chip DIP LED



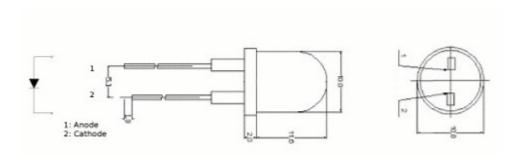




Description

- 10mm diffuse DIP LED
- Wide beam angle (120°)
- Emitting Color: Green

Dimension figure



Unit: mm

Tolerances: ±0.25mm

Absolute Maximum Ratings

Item	Symbol	Absolute Maximum Rating	Unit
Forward Current	I _F	80	mA
Peak Forward Current *	I _{FP}	150	mA
Reverse Voltage	V_R	5	V
Power Dissipation	Po	260	mW
Operating Temperature	T _{OPR}	-20 ~ +50	°C
Storage Temperature	T_{stg}	-40 ~ +80	°C
Lead Soldering Temperature	T _{SOL}	Max. 5 sec @ 260	°C

*I_{FP} Conditions: 1/10 Duty Cycle, 0.1ms Puls Width

Typical Optical/Electrical Characteristics

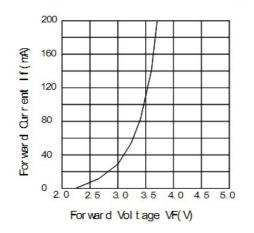
Item	Symbol	Condition	Min.	Тур.	Max.	Unit
Forward Voltage	V_{F}	I _F =80mA	3	3,2	3,6	V
50% Power Angle			-	120	-	deg
Luminous Intensity	I _V		6	-	8	lm
Dominant Wavelength	λ_{D}		-	525	-	nm
Color Temperature	Тс		-	-	-	K
Recommended Forward Current	I _{F(rec)}		-	-	50	mA
Reverse Current	I _R	V _R =5V	-	-	5	μA

Notes:

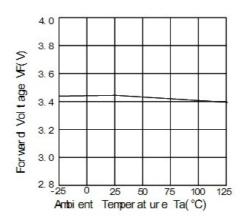
- 1. It's strongly recommended to limit die temperature to 55°C
- 2. Absolute maximum ratings Ta=25°C
- 3. Measurement Tolerances of Forward Voltage ±0.1V
- 4. Measurement Tolerances of peak wavelength ±2.0nm
- 5. Measurement Tolerances of luminous intensity ±15%
- 6. Measurement Tolerances of angle intensity ±15%

Typical electrical and optical characteristics

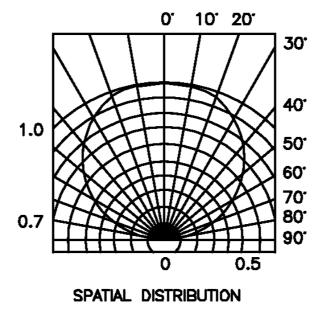
Forward Current vs. Forward Voltage



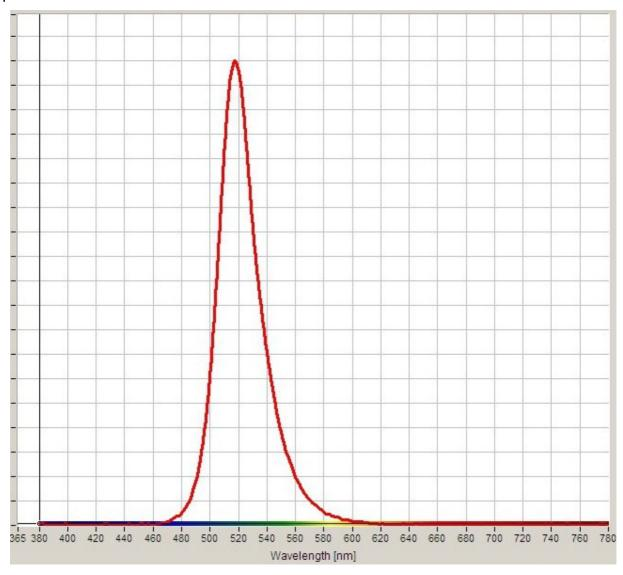
Forward Voltage vs. Ambient Temperature



Spatial Distribution



Spectrum



7. Warranty

Perform an acceptance inspection on arrival of the goods. Return the defectives if any stipulating the disqualification and quantity.

Embedding the LEDs into the application and the verification of life and other qualities in practical use shall be executed by user.

Seller shall not bear responsibility for any damages or defects caused by improper operation at the current in excess of the absolute maximum ratings that are not covered by warranty.