Winger Electronics WEPIR3-S2 3W 940nm infrared Power LED





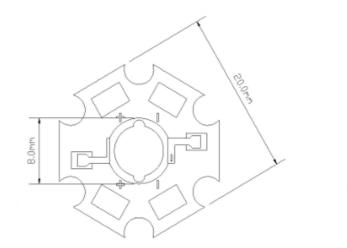


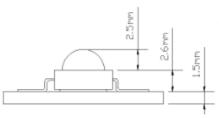
Caution! High Intensity Infrared Energy

Dimension figure

Description

- 3W Power LED
- Emitting Color: infrared





Unit: mm Tolerances: ±0.25mm

Absolute Maximum Ratings

ltem	Symbol	Absolute Maximum Rating	Unit
Forward Current	I _F	700	mA
Peak Forward Current *	I _{FP}	1500	mA
Reverse Voltage	VR	5	V
Power Dissipation	Po	3	W
Operating Temperature	T _{OPR}	-20 ~ +60	°C
Storage Temperature	T _{stg}	-30 ~ +60	°C
Lead Soldering Temperature	T _{SOL}	Max. 5 sec @ 260	°C

^{*}I_{FP} Conditions: 1/10 Duty Cycle, 0.1ms Puls Width

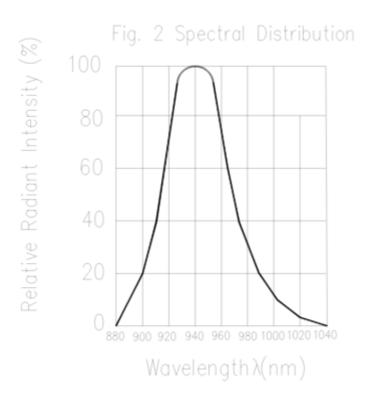
Typical Optical/Electrical Characteristics

Item	Symbol	Condition	Min.	Тур.	Max.	Unit
Forward Voltage	VF	I _⊧ =700mA	1,5	1,6	2	V
50% Power Angle			-	120	-	deg
Radiation Power			550	-	600	mW
Peak Wavelength	λ _D		-	940	-	nm
Color Temperature	Тс		-	-	-	К
Recommended Forward Current	I _{F(rec)}		-	-	700	mA
Reverse Current	I _R	V _R =5V	-	-	20	μA

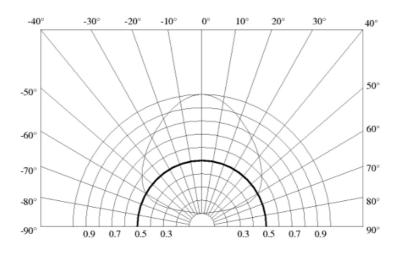
Notes:

- 1. It's strongly recommended to limit die temperature to 60°C
- 2. Absolute maximum ratings Ta=25°C
- 3. Measurement Tolerances of Forward Voltage ±0.1V
- 4. Measurement Tolerances of peak wavelength ±2.0nm
- 5. Measurement Tolerances of luminous intensity ±15%
- 6. Measurement Tolerances of angle intensity ±15%

Spectrum



Spatial Distribution



7. Warranty

(1) Perform an acceptance inspection on arrival of the goods. Return the defectives if any stipulating the disqualification and quantity.

(2) Embedding the LEDs into the application and the verification of life and other qualities in practical use shall be executed by user.

(3) Do not use the LEDs for the applications that require the higher reliability and security and that may endanger life and health by the breakdown and the malfunction. Seller shall not bear any responsibility or liability with respect to any claims and damages caused by user's usage of the LEDs without following our intended purpose or any written consent.