Winger Electronics WEIRD04-CW 5mm Superflux LED

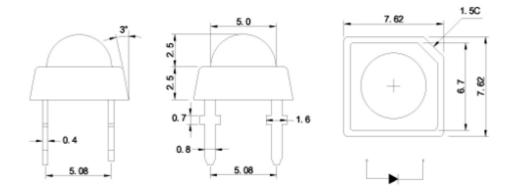






Description

- 5mm Superflux LED
- Emitting Color: RED



Unit: mm Tolerances: ±0.25mm

Dimension figure

Absolute Maximum Ratings

Item	Symbol	Absolute Maximum Rating	Unit
Forward Current	I _F	30	mA
Peak Forward Current *	I _{FP}	100	mA
Reverse Voltage	VR	5	V
Power Dissipation	Po	100	mW
Operating Temperature	T _{OPR}	-30 ~ +75	°C
Storage Temperature	T _{stg}	-30 ~ +80	°C
Lead Soldering Temperature	T _{SOL}	Max. 5 sec @ 260	°C

^{*}I_{FP} Conditions: 1/10 Duty Cycle, 0.1ms Puls Width

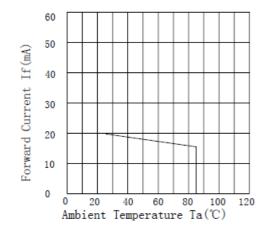
Typical Optical/Electrical Characteristics

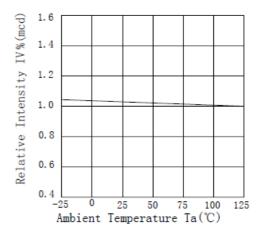
Item	Symbol	Condition	Min.	Тур.	Max.	Unit
Forward Voltage	V _F		2	2,2	2,6	V
50% Power Angle			-	80	-	deg
Luminous Intensity	Iv		-	3,6	-	lm
Dominant Wavelength	λ _D		620	-	630	nm
Color Temperature	Тс		-	-	-	K
Recommended Forward Current	I _{F(rec)}		-	-	20	mA
Reverse Current	I _R	V _R =5V	-	-	10	μA

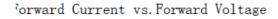
Notes:

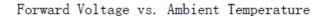
- 1. It's strongly recommended to limit die temperature to 55°C
- 2. Absolute maximum ratings Ta=25°C
- 3. Measurement Tolerances of Forward Voltage ±0.1V
- 4. Measurement Tolerances of peak wavelength ±2.0nm
- 5. Measurement Tolerances of luminous intensity ±15%
- 6. Measurement Tolerances of angle intensity $\pm 15\%$

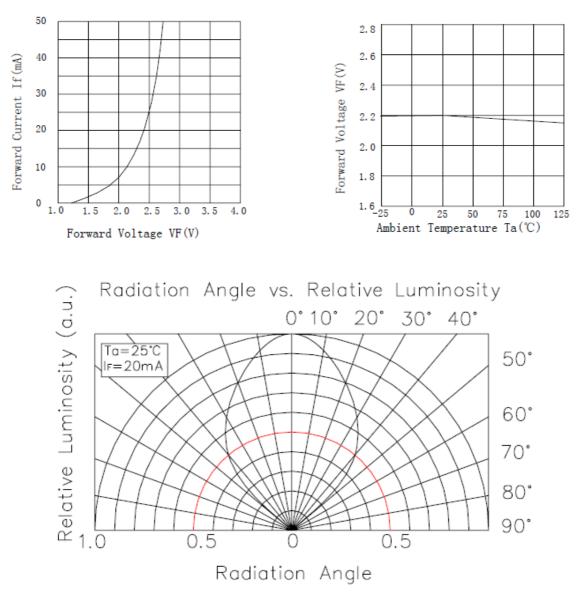
Typical electrical and optical characteristics



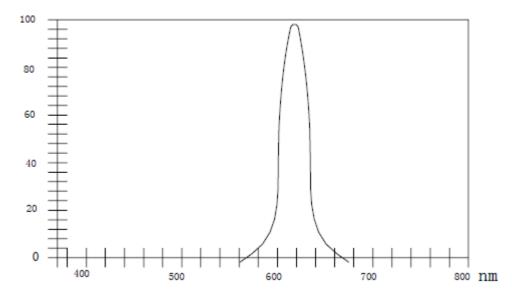








Spectrum



7. Warranty

Perform an acceptance inspection on arrival of the goods. Return the defectives if any stipulating the disqualification and quantity.

Embedding the LEDs into the application and the verification of life and other qualities in practical use shall be executed by user.

Seller shall not bear responsibility for any damages or defects caused by improper operation at the current in excess of the absolute maximum ratings that are not covered by warranty.

